TITLE: COPING REF 1


© Richman Brick & Stone not to be copied or used with out prior consent

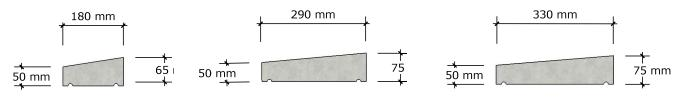


COPING TYPE 1 MAX LENGTH 600mm 180 mm 290 mm -330 mm -65 mm 65 mm **COPING TYPE 1 (180)** COPING TYPE 1 (275) **COPING TYPE 1 (310)** 440 mm -400 mm -65 mm **COPING TYPE 1 (390) COPING TYPE 1 (430)** - 500 mm -**ALSO AVAILABLE IN** STOP ENDS 90deg EXTERNAL CORNER **45deg EXTERNAL CORNER** ШШ 90deg INTERNAL CORNER **COPING TYPE 1 (500)** 45deg INTERNAL CORNER OTHER ANGLES CAN BE MADE TO ORDER



COPING TYPE 2 MAX LENGTH 600mm

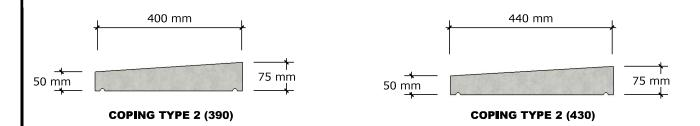


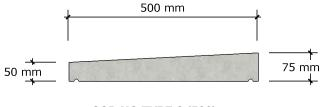


COPING TYPE 2 (160)

COPING TYPE 2 (275)

COPING TYPE 2 (310)





COPING TYPE 2 (500)


ALSO AVAILABLE IN

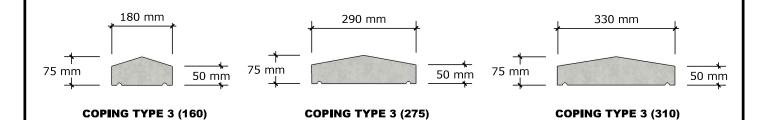
STOP ENDS
90deg EXTERNAL CORNER
45deg EXTERNAL CORNER
90deg INTERNAL CORNER
45deg INTERNAL CORNER
OTHER ANGLES CAN BE MADE TO ORDER

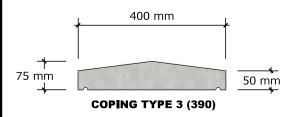
TITLE: COPING REF 2

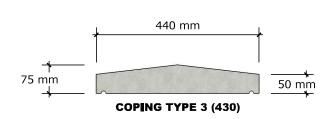


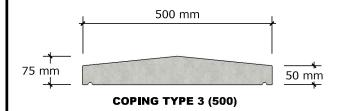
COPING TYPE 3 MAX LENGTH 600mm











TITLE: COPING REF 3

ALSO AVAILABLE IN

STOP ENDS 90deg EXTERNAL CORNER **45deg EXTERNAL CORNER** 90deg INTERNAL CORNER **45deg INTERNAL CORNER** OTHER ANGLES CAN BE MADE TO ORDER



